

Tables, diagrams, tally charts and frequency tables (C.W)

Challenge
2

- 1** Hassan asked some people, 'Where do you go to buy your bread?'
He made a tally chart for their answers.





Location	Tally	Frequency
supermarket		
corner shop		
market stall		
bakery		

- a** Count the tally marks. Write the totals in the Frequency column.
b Where do most people buy their bread? _____
c Which is the least popular location? _____
d How many more people shopped at the supermarket than
at the market stall?
e How many people did Hassan ask altogether?

Homework:

Challenge
1

Complete the table by totalling the frequency from the tally.
Favourite snacks in Class 4A

Snack	Tally	Frequency
crackers 		
popcorn 	 	
fruit 	 	
vegetables 		5