













Quiz 1.1 in Math Pre-Kinder


























I. Shapes

Draw lines from the real world pictures to their matching shape.

1.		•	•	
2.		•	•	
3.		•	•	
4.		•	•	
5.		•	•	

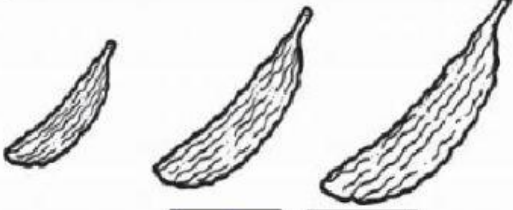



## II. Sizes (Big and Small)

A. Put color red circle ● to the biggest picture and blue ● to the smallest one.



## Long and short

B. Put star (★) below the longest picture and crescent (☾) below the shortest one.

 <div style="display: flex; justify-content: space-around; margin-top: 10px;"> <div style="border: 1px solid black; padding: 2px; text-align: center;">★</div> <div style="border: 1px solid black; padding: 2px; text-align: center;">☾</div> </div>	 <div style="display: flex; justify-content: space-around; margin-top: 10px;"> <div style="border: 1px solid black; padding: 2px; text-align: center;">★</div> <div style="border: 1px solid black; padding: 2px; text-align: center;">☾</div> </div>
 <div style="display: flex; justify-content: space-around; margin-top: 10px;"> <div style="border: 1px solid black; padding: 2px; text-align: center;">★</div> <div style="border: 1px solid black; padding: 2px; text-align: center;">☾</div> </div>	 <div style="display: flex; justify-content: space-around; margin-top: 10px;"> <div style="border: 1px solid black; padding: 2px; text-align: center;">★</div> <div style="border: 1px solid black; padding: 2px; text-align: center;">☾</div> </div>

## Tall and Short

C. Put check ✓ to the tallest picture and ✗ to the shortest one.

<div style="display: flex; justify-content: space-around; align-items: center;"> <div style="font-size: 2em;">✗</div> <div style="font-size: 2em;">✓</div> </div>	
<div style="display: flex; justify-content: space-around; align-items: center;"> <div style="font-size: 2em;">✗</div> <div style="font-size: 2em;">✓</div> </div>	
<div style="display: flex; justify-content: space-around; align-items: center;"> <div style="font-size: 2em;">✗</div> <div style="font-size: 2em;">✓</div> </div>	