

PLASTICS LIVEWORKSHEETS EXERCISES


1°. Watch this video relate to our topic: PLASTICS.



2°. From the list below, choose the objects that are mainly made of plastic.



3°. Join [match, relate] properly the images with their names.



petroleum



chain



biodegradable



monomer



polymer



polymerization

4°. Drag the term and drop it just below the most proper image.



carbon



atom



chemical reaction

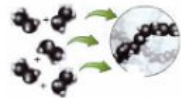






molecule



tyres

5. Choose from the list the correct noun to name the image.


6. Listen to the term and choose the proper image.

7. Say and record what it's shown in the image.










8. Listen to this audio and then fill the gaps.

 A chemical _____ in which many small _____ join to make a _____.

9. Visit this website (<https://www.petervaldivia.com/plastics/>) and write the 3 CHARACTERISTICS OF PLASTICS that most took your attention. (open question)

- 1.
- 2.
- 3.

10. Order properly these objects depending on their origin: natural or industrial products.

NATURAL	OBJECTS	INDUSTRIAL
	        	

11. Choose the sentence that describes more properly the image.

