



SARASAS SUKSAWAD SCHOOL


Mathematics Grade 6
















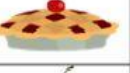





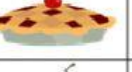







Prepared by: Mr. Jediemark

Name: _____ Grade: _____ No.: _____

Picture Graph

A pie shop sells a range of different pies. Here are the sales figures for the number of pies sold for each day in a week.

 = 20 pies.

Monday							
Tuesday							
Wednesday							
Thursday							
Friday							
Saturday							

Answer the questions:

1. How many pies were sold on Thursday?

2. Which day was the most pies sold?

3. Which day was the least pies sold?

4. How many pies were sold on Friday than Monday?

5. How many pies were sold in total that week?
