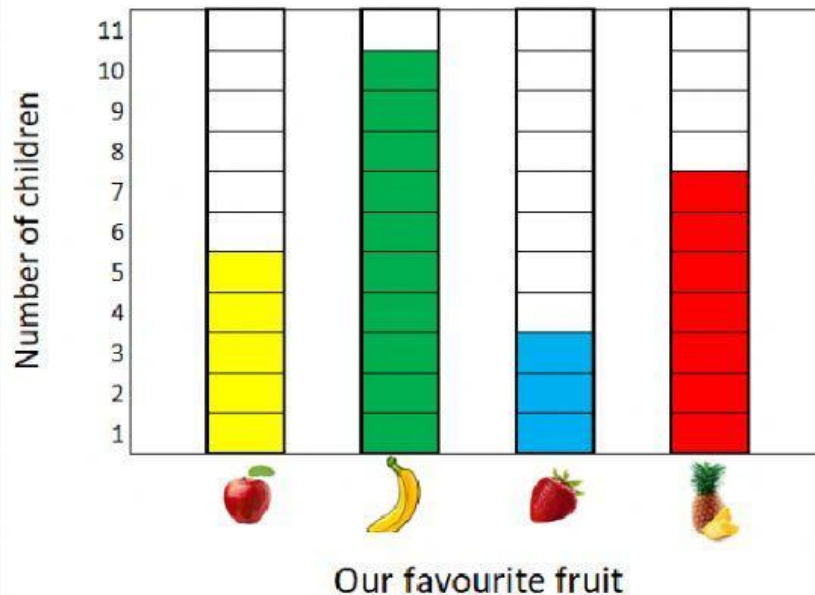








I can read the information on a bar graph.



1. How many children like apples?  _____
2. How many children like bananas?  _____
3. How many children like strawberries?  _____
4. How many children like pineapples?  _____
5. Which fruit is the most liked? _____
6. Which fruit is the least liked? _____

By: Kesagee Govender